HOISTWAY 90 [°]/ADJACENT EXIT PLATFORM (PIT APPLICATION) VPL-3200B SERIES VERTICAL PLATFORM LIFT

TECHNICAL DATA/SPECIFICATIONS

750 lbs maximum. RATED LOAD: **INPUT POWER SOURCE:** -DC BATTERY POWERED UNIT: 110-120 Volt 3 Amp 60 Hz battery charger. DRIVE: -DC BATTERY POWERED UNIT: INTERMEDIATE REDUCTION: FINAL DRIVE: MOTOR CONTROLLER: -DC BATTERY POWERED UNIT: 24 VDC Relay control. SPEED: -DC BATTERY POWERED UNIT: 10 feet per minute maximum

For complete technical specifications please see ILS-00986 "VPL-3200B Series Residential Vertical Platform Lift Technical Specification"

PERFORMANCE STANDARDS

USA FOOD & DRUG ADMINISTRATION: CLASS II, 510(K) Exempt, File No. 890.3930, Product Code: PCE ANSI/ASME: A18.1-2011 Section 5 Safety Standards for Platform Lifts and Stairway Chairlifts CSA B613-00 (JAN 2002) Private Residence Lifts for Persons with Physical Disabilities CSA B44.1-11/ASME-A17.5-2011 Elevator and Escalator Electrical Equipment ANSI/ASME:

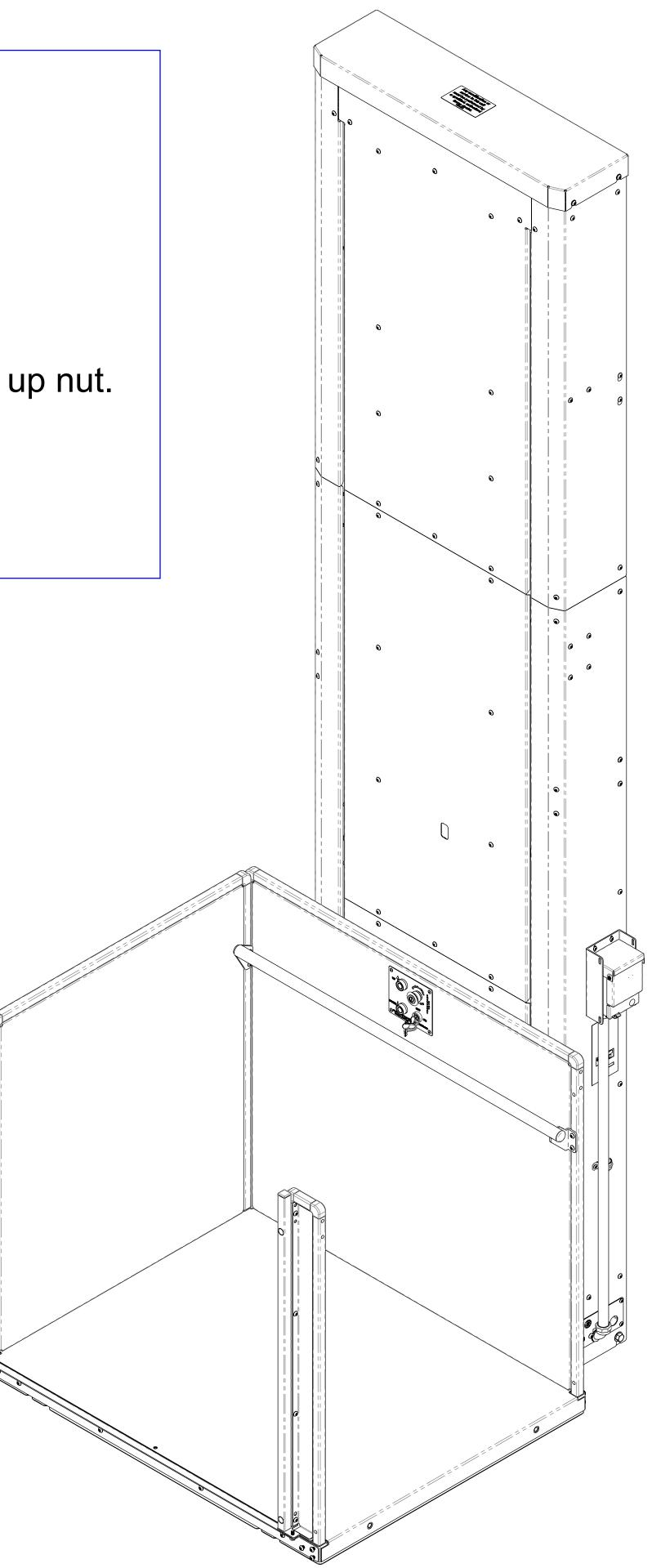
$\mathsf{ILS-00983}$ **SHEET 1 OF 3** REV. 3 (5328)(11/2/12)(DPG)



```
VPL-3200B: 1 hp motor, 1750 rpm, 24 VDC, continuous duty.
Dual 4L style Poly-V belts and pulleys, 3.94:1 pulley reduction.
VPL-3200B: 1.25" dia. ACME screw w/bronze nut and bronze safety back up nut.
```

Bruno Independent Living Aids, Inc., 1780 Executive Drive, P.O. Box 84, Oconomowoc, WI 53066 Phone (800) 882-8183 Fax (262) 953-5501

Any reproduction or other use of these materials without written permission of Bruno Independent Living Aids, Inc. is expressly prohibited. Bruno Independent Living Aids, Inc. reserves the right to modify or make changes to these specifications at any time with out notice.

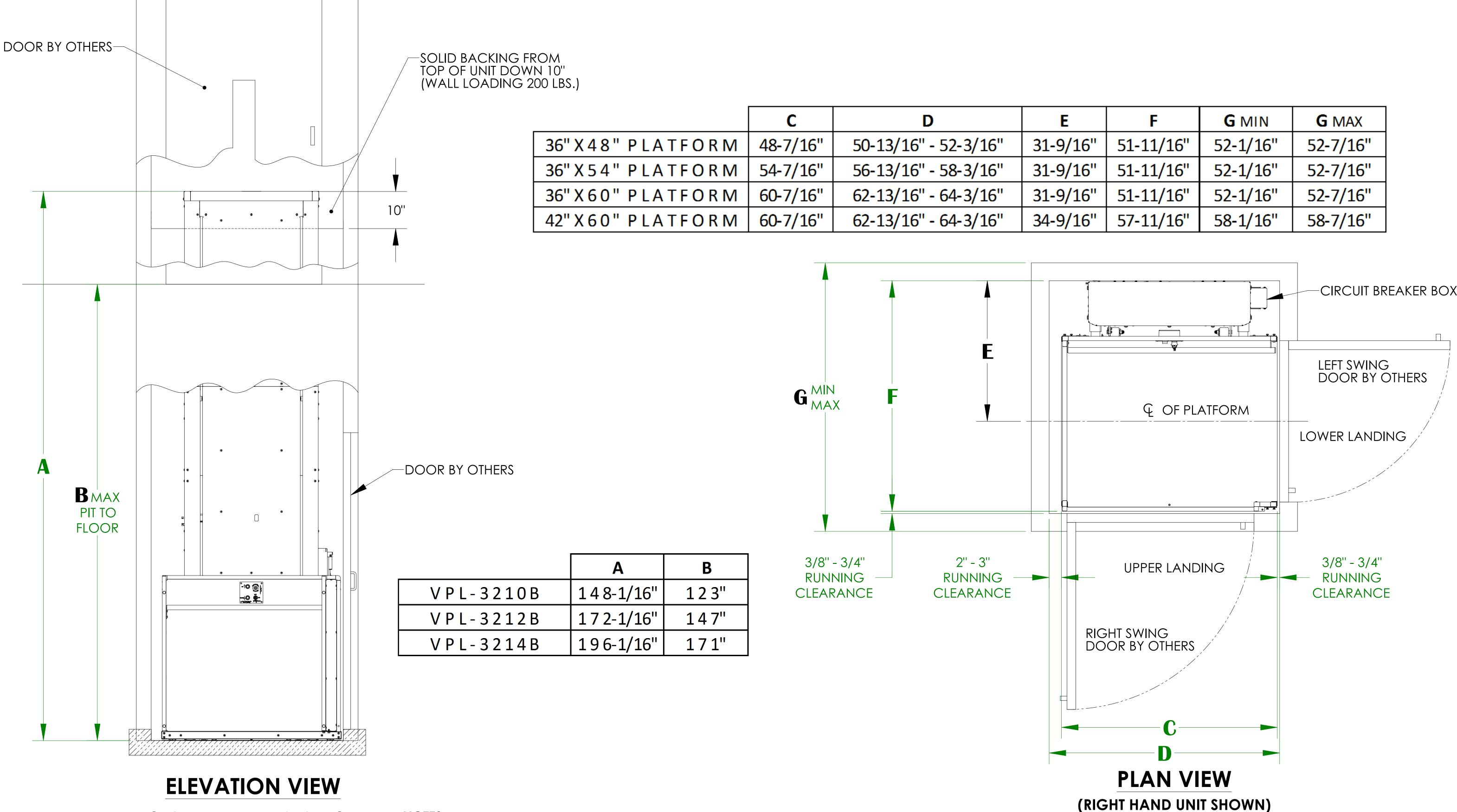




$\mathsf{ILS-00983}$ **SHEET 2 OF 3** REV. 3 (5328)(11/2/12)(DPG)

NOTES:

(RIGHT HAND UNIT SHOWN)



HOISTWAY 90 °/ADJACENT EXIT PLATFORM (PIT APPLICATION) VPL-3200B SERIES VERTICAL PLATFORM LIFT

	С	D	E	F	G MIN	G MAX
36"X48" PLATFORM	48-7/16"	50-13/16" - 52-3/16"	31-9/16"	51-11/16"	52-1/16"	52-7/16"
36"X54" PLATFORM	54-7/16"	56-13/16" - 58-3/16"	31-9/16"	51-11/16"	52-1/16"	52-7/16"
36"X60" PLATFORM	60-7/16"	62-13/16" - 64-3/16"	31-9/16"	51-11/16"	52-1/16"	52-7/16"
42"X60"PLATFORM	60-7/16"	62-13/16" - 64-3/16"	34-9/16"	57-11/16"	58-1/16"	58-7/16"

. HOISTWAY IN ACCORDANCE WITH SAFETY CODES (ASME -A18.1) AND TO LOCAL CODES AND REGULATIONS. HOISTWAY TO BE FIRE RATED IN ACCORDANCE WITH APPLICABLE BUILDING CODES IF REQUIRED BY SUCH CODES. 2. PLUMB HOISTWAY DUE TO CLOSE RUNNING CLEARANCES. MUST BE CONSTRUCTED PLUMB (±1/8 IN) AND SQUARE AND TO SIZE SHOWN. NO CONDUIT, WIRING OR PIPING OTHER THAN THAT PERTAINING TO THE UNIT IS PERMITTED IN THE HOISTWAY.

Bruno Independent Living Aids, Inc., 1780 Executive Drive, P.O. Box 84, Oconomowoc, WI 53066

Phone (800) 882-8183 Fax (262) 953-5501 Any reproduction or other use of these materials without written permission of Bruno Independent Living Aids, Inc. is expressly prohibited. Bruno Independent Living Aids, Inc. reserves the right to modify or make changes to these specifications at any time with out notice.



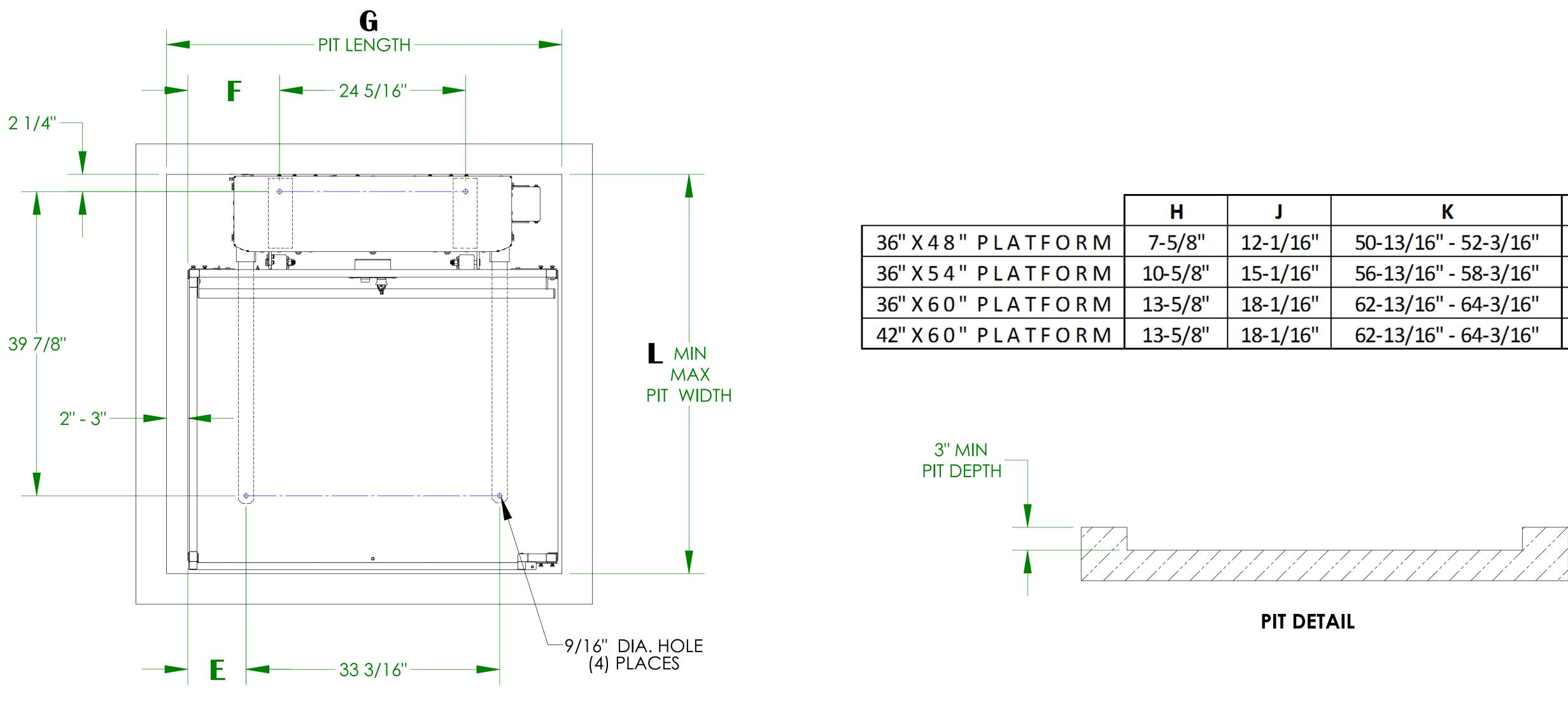
HOISTWAY 90 [°]/ADJACENT EXIT PLATFORM (PIT APPLICATION) VPL-3200B SERIES VERTICAL PLATFORM LIFT **ANCHOR POINT LOCATIONS/PIT DETAIL**

TECHNICAL SPECIFICATIONS

FLOOR ATTACHMENT: VPL MUST BE FASTENED TO CONCRETE SLAB USING FOUR (4) 1/2" (3/8" BOLT) X MINIMUM 2-1/2" LONG CONCRETE ANCHORS SUITABLE FOR THE ENVIRONMENT. FOLLOW SELECTED CONCRETE ANCHOR MANUFACTURERS GUIDELINES AND APPLICABLE CODES.

FLOOR REQUIREMENTS: 4" THICK 3500 PSI MINIMUM COMPRESSIVE STRENGTH, REINFORCED CONCRETE SLAB.

For complete technical specifications please see ILS-00986 "VPL-3200B Series Residential Vertical Platform Lift Technical Specification"



UNITS WITH 90°/ADJACENT EXIT PLATFORM

$\mathsf{ILS-00983}$ **SHEET 3 OF 3** REV. 3 (5328)(11/2/12)(DPG)



Bruno Independent Living Aids, Inc., 1780 Executive Drive, P.O. Box 84, Oconomowoc, WI 53066 Phone (800) 882-8183 Fax (262) 953-5501

Any reproduction or other use of these materials without written permission of Bruno Independent Living Aids, Inc. is expressly prohibited. Bruno Independent Living Aids, Inc. reserves the right to modify or make changes to these specifications at any time with out notice.

К	LMIN	L MAX	
50-13/16" - 52-3/16"	52-1/16"	52-7/16"	
56-13/16" - 58-3/16"	52-1/16"	52-7/16"	
62-13/16" - 64-3/16"	52-1/16"	52-7/16"	
62-13/16" - 64-3/16"	58-1/16"	58-7/16"	

